

GTX 1000 SPECIFICATION SHEETS 2010-2013

| 2010 | Specification Sheets | CC |
|------|-----------------------------|----|
| 2011 | Specification Sheets | CC |
| 2012 | Specification Sheets | CC |
| 2013 | Specification Sheets | СС |

Material contained in this document is intended for use by Independent Retail dealer personnel. Any other use without expressed written consent of MTD PRODUCTS INC is prohibited.





Factory Model Number: 14WK94AK010

Serial Numbers:

YEAR: 2010

27 H.P. Hydro Drive Electric P.T.O. / 54" Deck **One Piece Plastic hood**

| GENERAL INFO: | | GENERAL INFO: | |
|--|--|--|---|
| Length (Over-All) | 68.0" | Wheelbase | 49.0" |
| Width (Over-All) | Not Available | Tread Front/Rear | Not Available |
| Height (Over-All) | Not Available | Turning Radius | 18" |
| Ground Clearance | Not Available | Front Wheel Tire Size | 16" x 7.5" |
| Weight (Approximate) | 587 lbs. | Rear Wheel Tire Size | 23" x 10.5" |
| Engine Type | Gas (Air Cooled) | Trans/Differential Type | Aluminum, Intergrated |
| Electrical System | 12v Negative Ground | Forward Speed | 0-5.2 mph |
| | | Reverse Speed | 0-2.3 mph |
| ENGINE SPECS: | | ENGINE SPECS: | |
| Make | Kohler | Idle Speed | 1600 R.P.M. |
| Model Series | Courage (Vertical) | Max. Speed (No Load) | 3300 R.P.M. |
| Model/Type/Spec | SV740-0002 | Max. Speed (Full Load) | 3150 R.P.M |
| No. Of Cylinders | 2 | Valve Lash (Intake) | 0.005" (0.127 mm) |
| Horse Power Rated By Manufacturer | 27 HP (20.1 kW) | Valve Lash (Exhaust) | 0.005" (0.127 mm) |
| Peak Torque | Not Available | Ignition Type | Electronic |
| Displacement | 44.0 cu in. (725cc) | Spark Plug Gap | 0.030" |
| Bore | 3.27" | Mag Air Gap | 0.011"-0.013" |
| Stroke | 2.64" | | |
| CAPACITIES: | | FLUIDS: | |
| Engine Crankcase | 1.9 qts. (A) | (A) SAE 10W30 | 737-3030A |
| Coolant | Not Applicable | (B) Drive System + Fluid | 737-3120 |
| Transmission | 2.9 qts. (B) | (C) 135H EP Gear Lube 85W-140 | 737-3065 |
| Transaxle | Not Applicable | (D) 251 EP Chassis Lubricant | 737-3034 |
| Creeper Drive Housing | Not Applicable | | |
| Front Axle | Not Applicable | | |
| Fuel Tank | 3.3 gal. | | |
| | | TRACTOR MAINTENANCE PART | ·c. |
| ENGINE MAINTENANCE P | PARTS: | | |
| ENGINE MAINTENANCE P | - | | |
| Air Filter | KH-32-883-03-S1 | Transmission Filter | Not Applicable |
| Air Filter Pre Filter | KH-32-883-03-S1 See Air Filter | Transmission Filter Voltage Regulator | Not Applicable KH-41-403-10-S |
| Air Filter Pre Filter Oil Filter | KH-32-883-03-S1 See Air Filter KH-12-050-01-S | Transmission Filter Voltage Regulator Solenoid | Not Applicable KH-41-403-10-S 725-04439 |
| Air Filter Pre Filter Oil Filter Fuel Filter | KH-32-883-03-S1 See Air Filter KH-12-050-01-S KH-25-050-22-S1 | Transmission Filter Voltage Regulator Solenoid Muffler | Not Applicable KH-41-403-10-S 725-04439 751-10528A |
| Air Filter Pre Filter Oil Filter Fuel Filter Spark Plug | KH-32-883-03-S1 See Air Filter KH-12-050-01-S KH-25-050-22-S1 759-3336 | Transmission Filter Voltage Regulator Solenoid | Not Applicable KH-41-403-10-S 725-04439 |
| Air Filter Pre Filter Oil Filter Fuel Filter Spark Plug Armature | KH-32-883-03-S1 See Air Filter KH-12-050-01-S KH-25-050-22-S1 759-3336 KH-24-584-52-S | Transmission Filter Voltage Regulator Solenoid Muffler | Not Applicable KH-41-403-10-S 725-04439 751-10528A |
| Air Filter Pre Filter Oil Filter Fuel Filter Spark Plug | KH-32-883-03-S1 See Air Filter KH-12-050-01-S KH-25-050-22-S1 759-3336 | Transmission Filter Voltage Regulator Solenoid Muffler | Not Applicable KH-41-403-10-S 725-04439 751-10528A |
| Air Filter Pre Filter Oil Filter Fuel Filter Spark Plug Armature Points | KH-32-883-03-S1 See Air Filter KH-12-050-01-S KH-25-050-22-S1 759-3336 KH-24-584-52-S Not Applicable | Transmission Filter Voltage Regulator Solenoid Muffler | Not Applicable KH-41-403-10-S 725-04439 751-10528A |
| Air Filter Pre Filter Oil Filter Fuel Filter Spark Plug Armature Points Carb Kit | KH-32-883-03-S1 See Air Filter KH-12-050-01-S KH-25-050-22-S1 759-3336 KH-24-584-52-S Not Applicable | Transmission Filter Voltage Regulator Solenoid Muffler Battery | Not Applicable KH-41-403-10-S 725-04439 751-10528A |
| Air Filter Pre Filter Oil Filter Fuel Filter Spark Plug Armature Points Carb Kit ENGINE: | KH-32-883-03-S1 See Air Filter KH-12-050-01-S KH-25-050-22-S1 759-3336 KH-24-584-52-S Not Applicable KH-24-757-46-S | Transmission Filter Voltage Regulator Solenoid Muffler Battery WARRANTY: | Not Applicable KH-41-403-10-S 725-04439 751-10528A 925-1707D 3 Year / 120 Hrs. |
| Air Filter Pre Filter Oil Filter Fuel Filter Spark Plug Armature Points Carb Kit ENGINE: Complete Engine | KH-32-883-03-S1 See Air Filter KH-12-050-01-S KH-25-050-22-S1 759-3336 KH-24-584-52-S Not Applicable KH-24-757-46-S | Transmission Filter Voltage Regulator Solenoid Muffler Battery WARRANTY: Limited Residential | Not Applicable KH-41-403-10-S 725-04439 751-10528A 925-1707D |
| Air Filter Pre Filter Oil Filter Fuel Filter Spark Plug Armature Points Carb Kit ENGINE: Complete Engine Short Block | KH-32-883-03-S1 See Air Filter KH-12-050-01-S KH-25-050-22-S1 759-3336 KH-24-584-52-S Not Applicable KH-24-757-46-S KH-SV740-0004 KH-32-522-03 | Transmission Filter Voltage Regulator Solenoid Muffler Battery WARRANTY: Limited Residential Engine | Not Applicable KH-41-403-10-S 725-04439 751-10528A 925-1707D 3 Year / 120 Hrs. 3 Year / 120 Hrs. |
| Air Filter Pre Filter Oil Filter Fuel Filter Spark Plug Armature Points Carb Kit ENGINE: Complete Engine Short Block | KH-32-883-03-S1 See Air Filter KH-12-050-01-S KH-25-050-22-S1 759-3336 KH-24-584-52-S Not Applicable KH-24-757-46-S KH-32-522-03 Not Available | Transmission Filter Voltage Regulator Solenoid Muffler Battery WARRANTY: Limited Residential Engine P.T.O. Clutch | Not Applicable KH-41-403-10-S 725-04439 751-10528A 925-1707D 3 Year / 120 Hrs. 3 Year / 120 Hrs. 3 Year / 120 Hrs. 5 Year / 500 Hrs. |
| Air Filter Pre Filter Oil Filter Fuel Filter Spark Plug Armature Points Carb Kit ENGINE: Complete Engine Short Block Mini Block BEIGE POWDERED PAINT | KH-32-883-03-S1 See Air Filter KH-12-050-01-S KH-25-050-22-S1 759-3336 KH-24-584-52-S Not Applicable KH-24-757-46-S KH-SV740-0004 KH-32-522-03 Not Available CODE -0499 | Transmission Filter Voltage Regulator Solenoid Muffler Battery WARRANTY: Limited Residential Engine P.T.O. Clutch Frame, Front Axle YELLOW POWDERED PAINT CO | Not Applicable KH-41-403-10-S 725-04439 751-10528A 925-1707D 3 Year / 120 Hrs. 3 Year / 120 Hrs. 3 Year / 120 Hrs. 5 Year / 500 Hrs. DE -4021 |
| Air Filter Pre Filter Oil Filter Fuel Filter Spark Plug Armature Points Carb Kit ENGINE: Complete Engine Short Block Mini Block | KH-32-883-03-S1 See Air Filter KH-12-050-01-S KH-25-050-22-S1 759-3336 KH-24-584-52-S Not Applicable KH-24-757-46-S KH-32-522-03 Not Available | Transmission Filter Voltage Regulator Solenoid Muffler Battery WARRANTY: Limited Residential Engine P.T.O. Clutch Frame, Front Axle | Not Applicable KH-41-403-10-S 725-04439 751-10528A 925-1707D 3 Year / 120 Hrs. 3 Year / 120 Hrs. 3 Year / 120 Hrs. 5 Year / 500 Hrs. |

Part Numbers and Specifications Subject To Change Without Notice.

Factory Model Number: 14WK94AK010

YEAR: 2010

27 H.P. Hydro Drive

ATTACHMENTS / ACCESSORIES

MID MOWER ATTACHMENTS:

| Deck Size | # Of Blades | Style Of Deck | Notes | Deck ID | Model Number | Weight | Warranty |
|-----------|-------------|---------------|-------|---------|--------------|--------|----------|
| 54" | 3 | Stamped | (A) | К | (B) | - | Page 1 |
| | | | | | | | |
| | | | | | | | |
| | | | | | | | |
| | | | | | | | |

BAGGER ATTACHMENTS:

| Deck Size | # Of Bags | Style Of Deck | Bagger/Mount | Blades ? | Model Number | Weight | Warranty |
|-----------|-----------|---------------|------------------|----------|--------------|---------|----------|
| 54" | 3 | Stamped | 6 bu. Bagger Kit | Yes | 19A40002100 | 98 lbs. | 2 Year |
| | | | | | | | |
| | | | | | | | |
| | | | | | | | |
| | | | | | | | |
| | | | | | | | |

MULCHER ATTACHMENTS:

| Deck Size | # Of Blades | Style Of Deck | Notes | Blades ? | Model Number | Weight | Warranty |
|-----------|-------------|---------------|-------|----------|--------------|---------|----------|
| 54" | 3 | Stamped | - | Yes | 190-841-190 | 25 lbs. | 2 Year |
| | | | | | | | |
| | | | | | | | |
| | | | | | | | |
| | | | | | | | |


SNOW ATTACHMENTS:

| Auger Size | # Of Stages | # Of Belts | Lift Man/Elec. | Notes | Model Number | Weight | Warranty |
|------------|-------------|------------|----------------|-------|--------------|----------|----------|
| 42" | 2 | 2 | Manual | - | OEM-190-032 | 277 lbs. | 2 Year |
| | | | | | | | |
| | | | | | | | |
| Blade Size | Angle N | /lan/Elec. | Lift Man/Elec. | Notes | Model Number | Weight | Warranty |

FRONT & REAR ATTACHMENTS:

| Description | Notes | Model Number | Weight | Warranty |
|-------------------------------|-----------------|--------------|----------|----------|
| Electric Sleeve Hitch | - | 190-824-101 | 57 lbs. | 2 Year |
| 30" Hydraulic Tiller | Requires 824 | 190-825-101 | 260 lbs. | 2 Year |
| Tire Chains 23" x 10.5" x 12" | 1 Pair | OEM-190-964 | 10 lbs. | - |
| Bumper | - | 190-679-101 | 11 lbs. | - |
| Wheel Weights | 2 @ 50 lbs. ea. | OEM-190-784 | 105 lbs. | - |
| Rear Weight Bracket | - | OEM-19A-218 | 65 lbs. | - |
| Suitcase Weights | 2 @ 42 lbs. ea. | 190-390-100 | 84 lbs. | - |
| Armrest Kit | - | 757-04073 | - | - |

Model Numbers and Specifications Subject To Change Without Notice.



14AK94AK010, 14WK94AK010

Factory Model Number:

Serial Numbers:

YEAR: 2011

27 H.P. Hydro Drive Electric P.T.O. / 54" Deck **One Piece Plastic Hood**

| | | GENERAL INFO: | |
|--|--|---|--|
| ength (Over-All) | 68.0" | Wheelbase | 49.0" |
| Width (Over-All) | Not Available | Tread Front/Rear | Not Available |
| Height (Over-All) | Not Available | Turning Radius | 18" |
| Ground Clearance | Not Available | Front Wheel Tire Size | 16" x 7.5" |
| Weight (Approximate) | 587 lbs. | Rear Wheel Tire Size | 23" x 10.5" |
| Engine Type | Gas (Air Cooled) | Trans/Differential Type | Aluminum, Intergrated |
| Electrical System | 12v Negative Ground | Forward Speed | 0-5.2 mph |
| | | Reverse Speed | 0-2.3 mph |
| ENGINE SPECS: | | ENGINE SPECS: | |
| Make | Kohler | Idle Speed | 1600 R.P.M. |
| Model Series | Courage (Vertical) | Max. Speed (No Load) | 3300 R.P.M. |
| Model/Type/Spec | SV740-3002 | Max. Speed (Full Load) | 3150 R.P.M |
| No. Of Cylinders | 2 | Valve Lash (Intake) | 0.005" (0.127 mm) |
| Horse Power Rated By Manufacturer | 27 HP (20.1 kW) | Valve Lash (Exhaust) | 0.005" (0.127 mm) |
| Peak Torque | Not Available | Ignition Type | Electronic |
| Displacement | 44.0 cu in. (725cc) | Spark Plug Gap | 0.030" |
| Bore | 3.27" | Mag Air Gap | 0.011"-0.013" |
| Stroke | 2.64" | | |
| CAPACITIES: | | FLUIDS: | |
| Engine Crankcase | 1.9 qts. (A) | (A) SAE 10W30 | 737-3030A |
| Coolant | Not Applicable | (B) Drive System + Fluid | 737-3120 |
| Transmission | 2.9 qts. (B) | (C) 135H EP Gear Lube 85W-140 | 737-3065 |
| Transaxle | Not Applicable | (D) 251 EP Chassis Lubricant | 737-3034 |
| Creeper Drive Housing | Not Applicable | | |
| Front Axle | Not Applicable | | |
| Fuel Tank | 3.3 gal. | | |
| | | | |
| | | | |
| ENGINE MAINTENANCE P | ARTS: | TRACTOR MAINTENANCE PART | S: |
| ENGINE MAINTENANCE P Air Filter | PARTS: KH-32-883-03-S1 | TRACTOR MAINTENANCE PART Transmission Filter | S: Not Applicable |
| | - | | - |
| Air Filter | KH-32-883-03-S1 | Transmission Filter | Not Applicable |
| Air Filter Pre Filter | KH-32-883-03-S1 See Air Filter | Transmission Filter Voltage Regulator | Not Applicable KH-41-403-10-S |
| Air Filter Pre Filter Oil Filter | KH-32-883-03-S1 See Air Filter KH-12-050-01-S | Transmission Filter Voltage Regulator Solenoid | Not Applicable KH-41-403-10-S 725-04439 |
| Air Filter Pre Filter Oil Filter Fuel Filter | KH-32-883-03-S1 See Air Filter KH-12-050-01-S KH-25-050-22-S1 | Transmission Filter Voltage Regulator Solenoid Muffler | Not Applicable KH-41-403-10-S 725-04439 751-10528A |
| Air Filter Pre Filter Oil Filter Fuel Filter Spark Plug | KH-32-883-03-S1 See Air Filter KH-12-050-01-S KH-25-050-22-S1 759-3336 | Transmission Filter Voltage Regulator Solenoid Muffler | Not Applicable KH-41-403-10-S 725-04439 751-10528A |
| Air Filter Pre Filter Oil Filter Fuel Filter Spark Plug Armature | KH-32-883-03-S1 See Air Filter KH-12-050-01-S KH-25-050-22-S1 759-3336 KH-24-584-63-S | Transmission Filter Voltage Regulator Solenoid Muffler | Not Applicable KH-41-403-10-S 725-04439 751-10528A |
| Air Filter Pre Filter Oil Filter Fuel Filter Spark Plug Armature Points Carb Kit | KH-32-883-03-S1 See Air Filter KH-12-050-01-S KH-25-050-22-S1 759-3336 KH-24-584-63-S Not Applicable | Transmission Filter Voltage Regulator Solenoid Muffler | Not Applicable KH-41-403-10-S 725-04439 751-10528A |
| Air Filter Pre Filter Oil Filter Fuel Filter Spark Plug Armature Points | KH-32-883-03-S1 See Air Filter KH-12-050-01-S KH-25-050-22-S1 759-3336 KH-24-584-63-S Not Applicable | Transmission Filter Voltage Regulator Solenoid Muffler Battery | Not Applicable KH-41-403-10-S 725-04439 751-10528A |
| Air Filter Pre Filter Oil Filter Fuel Filter Spark Plug Armature Points Carb Kit ENGINE: | KH-32-883-03-S1 See Air Filter KH-12-050-01-S KH-25-050-22-S1 759-3336 KH-24-584-63-S Not Applicable KH-24-757-46-S | Transmission Filter Voltage Regulator Solenoid Muffler Battery WARRANTY: | Not Applicable KH-41-403-10-S 725-04439 751-10528A 925-1707D |
| Air Filter Pre Filter Oil Filter Fuel Filter Spark Plug Armature Points Carb Kit ENGINE: Complete Engine | KH-32-883-03-S1 See Air Filter KH-12-050-01-S KH-25-050-22-S1 759-3336 KH-24-584-63-S Not Applicable KH-24-757-46-S | Transmission Filter Voltage Regulator Solenoid Muffler Battery WARRANTY: Limited Residential | Not Applicable KH-41-403-10-S 725-04439 751-10528A 925-1707D 3 Year / 120 Hrs. |
| Air Filter Pre Filter Oil Filter Fuel Filter Spark Plug Armature Points Carb Kit ENGINE: Complete Engine Short Block | KH-32-883-03-S1 See Air Filter KH-12-050-01-S KH-25-050-22-S1 759-3336 KH-24-584-63-S Not Applicable KH-24-757-46-S KH-SV740-3002 KH-32-522-07 | Transmission Filter Voltage Regulator Solenoid Muffler Battery WARRANTY: Limited Residential Engine | Not Applicable KH-41-403-10-S 725-04439 751-10528A 925-1707D 3 Year / 120 Hrs. 3 Year / 120 Hrs. |
| Air Filter Pre Filter Oil Filter Fuel Filter Spark Plug Armature Points Carb Kit ENGINE: Complete Engine Short Block | KH-32-883-03-S1 See Air Filter KH-12-050-01-S KH-25-050-22-S1 759-3336 KH-24-584-63-S Not Applicable KH-24-757-46-S KH-SV740-3002 KH-32-522-07 Not Available | Transmission Filter Voltage Regulator Solenoid Muffler Battery WARRANTY: Limited Residential Engine P.T.O. Clutch | Not Applicable KH-41-403-10-S 725-04439 751-10528A 925-1707D 3 Year / 120 Hrs. 3 Year / 120 Hrs. 3 Year / 120 Hrs. 5 Year / 500 Hrs. |
| Air Filter Pre Filter Oil Filter Fuel Filter Spark Plug Armature Points Carb Kit ENGINE: Complete Engine Short Block Mini Block BEIGE POWDERED PAINT | KH-32-883-03-S1 See Air Filter KH-12-050-01-S KH-25-050-22-S1 759-3336 KH-24-584-63-S Not Applicable KH-24-757-46-S KH-SV740-3002 KH-32-522-07 Not Available | Transmission Filter Voltage Regulator Solenoid Muffler Battery UNARRANTY: Limited Residential Engine P.T.O. Clutch Frame, Front Axle YELLOW POWDERED PAINT CO | Not Applicable KH-41-403-10-S 725-04439 751-10528A 925-1707D 3 Year / 120 Hrs. 3 Year / 120 Hrs. 3 Year / 120 Hrs. 3 Year / 120 Hrs. 5 Year / 500 Hrs. DE -4021 |
| Air Filter Pre Filter Oil Filter Fuel Filter Spark Plug Armature Points Carb Kit ENGINE: Complete Engine Short Block Mini Block | KH-32-883-03-S1 See Air Filter KH-12-050-01-S KH-25-050-22-S1 759-3336 KH-24-584-63-S Not Applicable KH-24-757-46-S KH-SV740-3002 KH-32-522-07 Not Available | Transmission Filter Voltage Regulator Solenoid Muffler Battery WARRANTY: Limited Residential Engine P.T.O. Clutch Frame, Front Axle | Not Applicable KH-41-403-10-S 725-04439 751-10528A 925-1707D 3 Year / 120 Hrs. 3 Year / 120 Hrs. 3 Year / 120 Hrs. 5 Year / 500 Hrs. |

Part Numbers and Specifications Subject To Change Without Notice.

Factory Model Number: 14AK94AK010, 14WK94AK010

YEAR: 2011

27 H.P. Hydro Drive

ATTACHMENTS / ACCESSORIES

MID MOWER ATTACHMENTS:

| Deck Size | # Of Blades | Style Of Deck | Notes | Deck ID | Model Number | Weight | Warranty |
|-----------|-------------|---------------|-------|---------|--------------|--------|----------|
| 54" | 3 | Stamped | (A) | К | (B) | - | Page 1 |
| | | | | | | | |
| | | | | | | | |
| | | | | | | | |
| | | | | | | | |

BAGGER ATTACHMENTS:

| Deck Size | # Of Bags | Style Of Deck | Bagger/Mount | Blades ? | Model Number | Weight | Warranty |
|-----------|-----------|---------------|------------------|----------|--------------|---------|----------|
| 54" | 3 | Stamped | 6 bu. Bagger Kit | Yes | 19A40002100 | 98 lbs. | 2 Year |
| | | | | | | | |
| | | | | | | | |
| | | | | | | | |
| | | | | | | | |
| | | | | | | | |

MULCHER ATTACHMENTS:

| Deck Size | # Of Blades | Style Of Deck | Notes | Blades ? | Model Number | Weight | Warranty |
|-----------|-------------|---------------|-------|----------|--------------|---------|----------|
| 54" | 3 | Stamped | - | Yes | 190-841-190 | 25 lbs. | 2 Year |
| | | | | | | | |
| | | | | | | | |
| | | | | | | | |
| | | | | | | | |


SNOW ATTACHMENTS:

| Auger Size | # Of Stages | # Of Belts | Lift Man/Elec. | Notes | Model Number | Weight | Warranty |
|------------|-------------|------------|----------------|-------|--------------|----------|----------|
| 42" | 2 | 2 | Manual | - | OEM-190-032 | 277 lbs. | 2 Year |
| | | | | | | | |
| | | | | | | | |
| Blade Size | Angle N | /lan/Elec. | Lift Man/Elec. | Notes | Model Number | Weight | Warranty |

FRONT & REAR ATTACHMENTS:

| Description | Notes | Model Number | Weight | Warranty |
|-------------------------------|-----------------|--------------|----------|----------|
| Electric Sleeve Hitch | - | 190-824-101 | 57 lbs. | 2 Year |
| 30" Hydraulic Tiller | Requires 824 | 190-825-101 | 260 lbs. | 2 Year |
| Tire Chains 23" x 10.5" x 12" | 1 Pair | OEM-190-964 | 10 lbs. | - |
| Bumper | - | 190-679-101 | 11 lbs. | - |
| Wheel Weights | 2 @ 50 lbs. ea. | OEM-190-784 | 105 lbs. | - |
| Rear Weight Bracket | - | OEM-19A-218 | 65 lbs. | - |
| Suitcase Weights | 2 @ 42 lbs. ea. | 190-390-100 | 84 lbs. | - |
| Armrest Kit | - | 757-04073 | - | - |

Model Numbers and Specifications Subject To Change Without Notice.



Factory Model Number: 14WZ94AK010

Serial Numbers:

YEAR: 2012-2013

27 H.P. Hydro Drive EPS / Electric P.T.O. / 54" Deck One Piece Plastic Hood

| GENERAL INFO: | | GENERAL INFO: | |
|-----------------------------------|---------------------|---------------------------------|-----------------------|
| ₋ength (Over-All) | 68.0" | Wheelbase | 49.0" |
| Width (Over-All) | Not Available | Tread Front/Rear | Not Available |
| Height (Over-All) | Not Available | Turning Radius | 18" |
| Ground Clearance | Not Available | Front Wheel Tire Size | 16" x 7.5" |
| Weight (Approximate) | 587 lbs. | Rear Wheel Tire Size | 23" x 10.5" |
| Engine Type | Gas (Air Cooled) | Trans/Differential Type | Aluminum, Intergrated |
| Electrical System | 12v Negative Ground | Forward Speed | 0-5.2 mph |
| | | Reverse Speed | 0-2.3 mph |
| ENGINE SPECS: | | ENGINE SPECS: | |
| Vake | Kohler | Idle Speed | 1600 R.P.M. |
| Model Series | Courage (Vertical) | Max. Speed (No Load) | 3300 R.P.M. |
| Model/Type/Spec | SV740-3024 | Max. Speed (Full Load) | 3150 R.P.M |
| No. Of Cylinders | 2 | Valve Lash (Intake) | 0.005" (0.127 mm) |
| Horse Power Rated By Manufacturer | 27 HP (20.1 kW) | Valve Lash (Exhaust) | 0.005" (0.127 mm) |
| Peak Torque | Not Available | Ignition Type | Electronic |
| Displacement | 44.0 cu in. (725cc) | Spark Plug Gap | 0.030" |
| Bore | 3.27" | Mag Air Gap | 0.011"-0.013" |
| Stroke | 2.64" | | |
| CAPACITIES: | | FLUIDS: | |
| Engine Crankcase | 1.9 qts. (A) | (A) SAE 10W30 | 737-3030A |
| Coolant | Not Applicable | (B) Drive System + Fluid | 737-3120 |
| Transmission | 2.3 qts. (B) | (C) 135H EP Gear Lube 85W-140 | 737-3065 |
| Transaxle | Not Applicable | (D) 251 EP Chassis Lubricant | 737-3034 |
| Creeper Drive Housing | Not Applicable | | |
| Front Axle | Not Applicable | | |
| Fuel Tank | 3.3 gal. | | |
| | | | |
| | | | |
| Air Filter | KH-32-883-03-S1 | Transmission Filter | Not Applicable |
| Pre Filter | See Air Filter | Voltage Regulator | KH-25-403-21-S |
| Oil Filter | KH-12-050-01-S | Solenoid | 725-04439 |
| Fuel Filter | KH-25-050-22-S1 | Muffler | 751-10528A |
| Spark Plug | 759-3336 | Battery | 925-1707D |
| Armature | KH-24-584-89-S | | |
| Points | Not Applicable | | |
| Carb Kit | KH-24-757-46-S | | |
| ENGINE: | | WARRANTY: | |
| Complete Engine | KH-SV740-3024 | Limited Residential | 3 Year / 120 Hrs. |
| Short Block | KH-32-522-07 | Engine | 3 Year / 120 Hrs. |
| Mini Block | Not Available | P.T.O. Clutch | 3 Year / 120 Hrs. |
| | | Frame, Front Axle | 5 Year / 500 Hrs. |
| BEIGE POWDERED PAINT | CODE -0499 | YELLOW POWDERED PAINT CO | DE -4021 |
| Beige Paint (11.5 oz. Aerosol) | 759-3735 | Yellow Paint (11.5 oz. Aerosol) | 788S04021 |
| Beige Paint (Quart) | 759-3736 | Yellow Paint (Quart) | 788L04021-QT |
| Doigo Doint (Car Daula) | 750 2674 | Vallow Daint (Car Baula) | 300704024 |

Part Numbers and Specifications Subject To Change Without Notice.

759-3674

Beige Paint (.6 oz. Bottle)

EPS (Electronic Power Steering)

788T04021

Yellow Paint (.6 oz. Bottle)

Factory Model Number: 14WZ94AK010, 14WK94AK010

YEAR: 2012-2013

27 H.P. Hydro Drive

ATTACHMENTS / ACCESSORIES

MID MOWER ATTACHMENTS:

| Deck Size | # Of Blades | Style Of Deck | Notes | Deck ID | Model Number | Weight | Warranty |
|-----------|-------------|---------------|-------|---------|--------------|--------|----------|
| 54" | 3 | Stamped | (A) | К | (B) | - | Page 1 |
| | | | | | | | |
| | | | | | | | |
| | | | | | | | |
| | | | | | | | |

BAGGER ATTACHMENTS:

| Deck Size | # Of Bags | Style Of Deck | Bagger/Mount | Blades ? | Model Number | Weight | Warranty |
|-----------|-----------|---------------|------------------|----------|--------------|---------|----------|
| 54" | 3 | Stamped | 6 bu. Bagger Kit | Yes | 19A40002100 | 98 lbs. | 2 Year |
| | | | | | | | |
| | | | | | | | |
| | | | | | | | |
| | | | | | | | |
| | | | | | | | |

MULCHER ATTACHMENTS:

| Deck Size | # Of Blades | Style Of Deck | Notes | Blades ? | Model Number | Weight | Warranty |
|-----------|-------------|---------------|-------|----------|--------------|---------|----------|
| 54" | 3 | Stamped | - | Yes | 190-841-190 | 25 lbs. | 2 Year |
| | | | | | | | |
| | | | | | | | |
| | | | | | | | |
| | | | | | | | |


SNOW ATTACHMENTS:

| Auger Size | # Of Stages | # Of Belts | Lift Man/Elec. | Notes | Model Number | Weight | Warranty |
|------------|-------------|------------|----------------|-------|--------------|----------|----------|
| 42" | 2 | 2 | Manual | - | OEM-190-032 | 277 lbs. | 2 Year |
| | | | | | | | |
| | | | | | | | |
| Blade Size | Angle N | /lan/Elec. | Lift Man/Elec. | Notes | Model Number | Weight | Warranty |

FRONT & REAR ATTACHMENTS:

| Description | Notes | Model Number | Weight | Warranty |
|-------------------------------|-----------------|--------------|----------|----------|
| Electric Sleeve Hitch | - | 190-824-101 | 57 lbs. | 2 Year |
| 30" Hydraulic Tiller | Requires 824 | 190-825-101 | 260 lbs. | 2 Year |
| Tire Chains 23" x 10.5" x 12" | 1 Pair | OEM-190-964 | 10 lbs. | - |
| Bumper | - | 190-679-101 | 11 lbs. | - |
| Wheel Weights | 2 @ 50 lbs. ea. | OEM-190-784 | 105 lbs. | - |
| Rear Weight Bracket | - | OEM-19A-218 | 65 lbs. | - |
| Suitcase Weights | 2 @ 42 lbs. ea. | 190-390-100 | 84 lbs. | - |
| Armrest Kit | - | 757-04073 | - | - |

Model Numbers and Specifications Subject To Change Without Notice.



Factory Model Number: 14WZ94AK010

Serial Numbers:

YEAR: 2012-2013

27 H.P. Hydro Drive EPS / Electric P.T.O. / 54" Deck One Piece Plastic Hood

| GENERAL INFO: | | GENERAL INFO: | |
|-----------------------------------|---------------------|---------------------------------|-----------------------|
| ₋ength (Over-All) | 68.0" | Wheelbase | 49.0" |
| Width (Over-All) | Not Available | Tread Front/Rear | Not Available |
| Height (Over-All) | Not Available | Turning Radius | 18" |
| Ground Clearance | Not Available | Front Wheel Tire Size | 16" x 7.5" |
| Weight (Approximate) | 587 lbs. | Rear Wheel Tire Size | 23" x 10.5" |
| Engine Type | Gas (Air Cooled) | Trans/Differential Type | Aluminum, Intergrated |
| Electrical System | 12v Negative Ground | Forward Speed | 0-5.2 mph |
| | | Reverse Speed | 0-2.3 mph |
| ENGINE SPECS: | | ENGINE SPECS: | |
| Vake | Kohler | Idle Speed | 1600 R.P.M. |
| Model Series | Courage (Vertical) | Max. Speed (No Load) | 3300 R.P.M. |
| Model/Type/Spec | SV740-3024 | Max. Speed (Full Load) | 3150 R.P.M |
| No. Of Cylinders | 2 | Valve Lash (Intake) | 0.005" (0.127 mm) |
| Horse Power Rated By Manufacturer | 27 HP (20.1 kW) | Valve Lash (Exhaust) | 0.005" (0.127 mm) |
| Peak Torque | Not Available | Ignition Type | Electronic |
| Displacement | 44.0 cu in. (725cc) | Spark Plug Gap | 0.030" |
| Bore | 3.27" | Mag Air Gap | 0.011"-0.013" |
| Stroke | 2.64" | | |
| CAPACITIES: | | FLUIDS: | |
| Engine Crankcase | 1.9 qts. (A) | (A) SAE 10W30 | 737-3030A |
| Coolant | Not Applicable | (B) Drive System + Fluid | 737-3120 |
| Transmission | 2.3 qts. (B) | (C) 135H EP Gear Lube 85W-140 | 737-3065 |
| Transaxle | Not Applicable | (D) 251 EP Chassis Lubricant | 737-3034 |
| Creeper Drive Housing | Not Applicable | | |
| Front Axle | Not Applicable | | |
| Fuel Tank | 3.3 gal. | | |
| | | | |
| | | | |
| Air Filter | KH-32-883-03-S1 | Transmission Filter | Not Applicable |
| Pre Filter | See Air Filter | Voltage Regulator | KH-25-403-21-S |
| Oil Filter | KH-12-050-01-S | Solenoid | 725-04439 |
| Fuel Filter | KH-25-050-22-S1 | Muffler | 751-10528A |
| Spark Plug | 759-3336 | Battery | 925-1707D |
| Armature | KH-24-584-89-S | | |
| Points | Not Applicable | | |
| Carb Kit | KH-24-757-46-S | | |
| ENGINE: | | WARRANTY: | |
| Complete Engine | KH-SV740-3024 | Limited Residential | 3 Year / 120 Hrs. |
| Short Block | KH-32-522-07 | Engine | 3 Year / 120 Hrs. |
| Mini Block | Not Available | P.T.O. Clutch | 3 Year / 120 Hrs. |
| | | Frame, Front Axle | 5 Year / 500 Hrs. |
| BEIGE POWDERED PAINT | CODE -0499 | YELLOW POWDERED PAINT CO | DE -4021 |
| Beige Paint (11.5 oz. Aerosol) | 759-3735 | Yellow Paint (11.5 oz. Aerosol) | 788S04021 |
| Beige Paint (Quart) | 759-3736 | Yellow Paint (Quart) | 788L04021-QT |
| Doigo Doint (Car Daula) | 750 2674 | Vallow Daint (Car Baula) | 300704024 |

Part Numbers and Specifications Subject To Change Without Notice.

759-3674

Beige Paint (.6 oz. Bottle)

EPS (Electronic Power Steering)

788T04021

Yellow Paint (.6 oz. Bottle)

Factory Model Number: 14WZ94AK010, 14WK94AK010

YEAR: 2012-2013

27 H.P. Hydro Drive

ATTACHMENTS / ACCESSORIES

MID MOWER ATTACHMENTS:

| Deck Size | # Of Blades | Style Of Deck | Notes | Deck ID | Model Number | Weight | Warranty |
|-----------|-------------|---------------|-------|---------|--------------|--------|----------|
| 54" | 3 | Stamped | (A) | К | (B) | - | Page 1 |
| | | | | | | | |
| | | | | | | | |
| | | | | | | | |
| | | | | | | | |

BAGGER ATTACHMENTS:

| Deck Size | # Of Bags | Style Of Deck | Bagger/Mount | Blades ? | Model Number | Weight | Warranty |
|-----------|-----------|---------------|------------------|----------|--------------|---------|----------|
| 54" | 3 | Stamped | 6 bu. Bagger Kit | Yes | 19A40002100 | 98 lbs. | 2 Year |
| | | | | | | | |
| | | | | | | | |
| | | | | | | | |
| | | | | | | | |
| | | | | | | | |

MULCHER ATTACHMENTS:

| Deck Size | # Of Blades | Style Of Deck | Notes | Blades ? | Model Number | Weight | Warranty |
|-----------|-------------|---------------|-------|----------|--------------|---------|----------|
| 54" | 3 | Stamped | - | Yes | 190-841-190 | 25 lbs. | 2 Year |
| | | | | | | | |
| | | | | | | | |
| | | | | | | | |
| | | | | | | | |

SNOW ATTACHMENTS:

| Auger Size | # Of Stages | # Of Belts | Lift Man/Elec. | Notes | Model Number | Weight | Warranty |
|------------|-------------|------------|----------------|-------|--------------|----------|----------|
| 42" | 2 | 2 | Manual | - | OEM-190-032 | 277 lbs. | 2 Year |
| | | | | | | | |
| | | | | | | | |
| Blade Size | Angle N | /lan/Elec. | Lift Man/Elec. | Notes | Model Number | Weight | Warranty |

FRONT & REAR ATTACHMENTS:

| Description | Notes | Model Number | Weight | Warranty |
|-------------------------------|-----------------|--------------|----------|----------|
| Electric Sleeve Hitch | - | 190-824-101 | 57 lbs. | 2 Year |
| 30" Hydraulic Tiller | Requires 824 | 190-825-101 | 260 lbs. | 2 Year |
| Tire Chains 23" x 10.5" x 12" | 1 Pair | OEM-190-964 | 10 lbs. | - |
| Bumper | - | 190-679-101 | 11 lbs. | - |
| Wheel Weights | 2 @ 50 lbs. ea. | OEM-190-784 | 105 lbs. | - |
| Rear Weight Bracket | - | OEM-19A-218 | 65 lbs. | - |
| Suitcase Weights | 2 @ 42 lbs. ea. | 190-390-100 | 84 lbs. | - |
| Armrest Kit | - | 757-04073 | - | - |

Model Numbers and Specifications Subject To Change Without Notice.